

# **TWC-P SERIES resistance** thermometers



measuring monitoring analysing





# **APPLICATIONS**

- **E-CAR MOTOR**
- E-CAR CHARGING SOCKET& PISTOLE
- INDUSTRIAL MOTOR, TRANSFORMER
- INDUSTRIAL ENGINEERING
- **HEATING EQUIPMENT**

# **BENEFITS**

- TEMP RANGE: -40~200 ℃
- CHIP: PT100/PT1000
- HIGH PRECISION & RELIABILITY
- **FAST RESPONSE TIME**
- GOOD SEALING, IP68
- DIVERSITY, CUSTOMIZED

KOBOLD companies worldwide:

ARGENTINA, AUSTRIA, BELGIUM, BULGARIA, CANADA, CHILE, CHINA, COLOMBIA, CZECHIA, EGYPT, FRANCE, GERMANY, GREAT BRITAIN, HUNGARY, INDIA, INDONESIA, ITALY, MALAYSIA, MEXICO, NETHERLANDS, PERU, POLAND, REPUBLIC OF KOREA, ROMANIA, SINGAPORE, SPAIN, SWITZERLAND, TAIWAN, THAILAND, TUNISIA, TURKEY, USA, VIETNAM

KOBOLD Messring GmbH

Nordring 22-24 D-65719 Hofheim/Ts. Head Office: +49(0)6192 299-0 +49(0)6192 23398 info.de@kobold.com www.kobold.com



# TWC-P SERIES resistance thermometers according to IEC 751

## Description

TWC PT series resistance thermometers can have different types of resistor chips packaged according to customer requirements, mainly PT100 and PT1000 resistors.

PT series resistance thermometers is a kind of sensor packaging platinum resistors. The chip is mainly a platinum resistor in a ceramic body, both sides of which are soldered lead wires. The platinum packaged in PT chip has good linear characteristics when temperature changes. As the temperature increases, the resistance increases accordingly. With this characteristic, it can be widely used in lots of application. High precision temperature measurement can be achieved in the range of -196~800 degrees. PT series resistance thermometers comprise of a protect housing, PT sensor chip and connecting wire or cable. Plastic protect housing can have excellent high voltage performance. Stainless steel protect housing has more faster response time.

With so small size of housing package, it can be easy mounting at almost any applications, even with very limited space. Meanwhile, small size of the sensors can achieve high measuring accuracy.

## **Application**

Because of good linear characteristics between temperature and resistance, it is used in every field more and more common, such as industrial field, automotive of E-Mobility, Medical and lab

It can be embedded in the copper coils for any size of motors to monitor the temperature of motor working.

Also, it can be potted or over molded in charging sockets and pistols for E-mobility.





#### PT SERIES resistance thermometers

With stainless steel housing

w	Mode NO.	HOUSING	Sensor type	Wiring	Cable & Wire Spec	Wiring or cable length	Connection			
	TWC- N3	D=Ø4.0mm L=12mm	A= 1xPT100 class B B= 1xPT1000	2= 2-wire	A= Single wire, Teflon insulation	00500 =500mm	A=Falf Stripping 6mm B=Full Stripping			
	TWC- N4	D=Ø 5.0mm L=14mm	class BC= 1xPT100 class AD= 1xPT1000 class AX= Special option	3= 3-wire 4= 4-wire	E= Cable, 2 cores, Teflon jacket non-shield X= Special option	xxxx =Special length	TIN coating, 6mmX= According to specifications with specifying terminals or connectors.			
	Multi-core cable connection Round-forming to fix cable onto stainless steel housing 1.4301 (SS304), Connector is options (TE, JST)									
	Round-f	orming to fix c	able onto stainless	steel housir	ng 1.4301 (SS304),					
	Round-f	orming to fix c	able onto stainless	steel housir Wiring	ng 1.4301 (SS304),  Cable & Wire  Spec	Wiring or cable length	Connection			
	Round-for Connect	orming to fix coor is options (	Sensor type  .A= 1xPT100 class B .B= 1xPT1000 class B	Wiring2= 2-wire	Cable & Wire	_	A=Falf Stripping. 6mm B=Full Stripping			
	Round-fi Connect Mode NO.	orming to fix coor is options (  HOUSING  Diameter  D= Ø 5mm	Sensor type A= 1xPT100 class BB= 1xPT1000	Wiring	Cable & Wire Spec	cable length00500	A=Falf Stripping			

# PT SERIES resistance thermometers

With Plastic housing



	Potting housing made of PPS GF30, Temperature range: -40~200℃, HV test: 4.0kVAC. Insulation Test: >100MΩ@100VDC Single wire connection, Potting Process with IP 68 Grade.									
	Mode NO.	HOUSING Diameter	Sensor type	Wiring	Cable & Wire Spec	Wiring or cable length	Connection			
w	TWC- N1	D=Ø3.4mm L=14mm	A= 1xPT100 class BB= 1xPT1000 class BC= 1xPT100 class AD= 1xPT1000 class AX= Special option	2= 2-wire 3= 3-wire 4= 4-wire	A= Single wire, Teflon insulation E= Cable, 2 cores, Teflon jacket non-shield X= Special option	00500 =500mm xxxxx =Special length	A=Falf Stripping, 6mm B=Full Stripping TIN coating, 6mm X= According to specifications with specifying terminals or connectors.			
	TWC- N2	D=Ø 5.0mm L=14mm								
<u> </u>	TWC- N7	D= □6.4x3.4 L=14mm								
	TWC09	Customized b								

## PT SERIES resistance thermometers

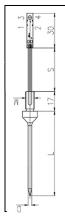
With O-Terminal housing

	Potting housing made of brass with TIN coating, Temperature range: -40~200℃, HV test: 3.0kVAC. Insulation Test: >100MΩ@100VDC Single or shield cable connection.								
	Mode NO.	HOUSING Diameter	Sensor type	Wiring	Cable & Wire Spec	Wiring or cable length	Connection		
σ	TWC- P8	D=Ø5.3mm	A= 1xPT100 class B B= 1xPT1000	2=	A= Single wire,	00500	A=Falf Stripping, 6mm		
	TWC- P9	D=Ø6.3mm	class BC= 1xPT100 class AD= 1xPT1000 class AX= Special option	2-wire 3= 3-wire 4= 4-wire	E= Cable, 2 cores, Teflon jacket non-shield X= Special option	=500mmxxxxx =Special length	B=Full Stripping TIN coating, 6mmX= According to specifications with specifying terminals or connectors.		
· da	TWC- PX	Customized by special request							



#### **PT SERIES resistance thermometers**

With digital signal output.



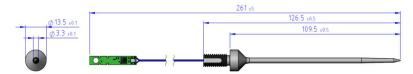
Potting housing made of 1.4301 (SS304)

Temperature range: -40~200℃. Digital output with I²C interface

Calibration with accuracy: ±0.1℃. Laser welding housing with IP 67 Grade.

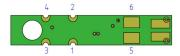
Mode NO.	HOUSING Diameter	Sensor type	Wiring	Cable & Wire Spec	Wiring or cable length	Connection
TWC- PX	D=Ø3.3mm L=109.5m m	PT1000B B=Class B	M8 =M8x1.25	AFT250-26 = AFT250 26AWG	100 =100mm xxxx =Special length	1- Supplier V:2.2~3.6V 2- Ground 3- I2C data 4- I2C clock: 100Hz

#### Dimension for this mode overall



#### **Electrical Connection**

Number	Name	Description	Type
1, 5	V <sub>DD</sub>	Supply Voltage	Supply
2, 6	GND	Ground	Supply
3	SDA	I <sup>2</sup> C Data	10
4	SCL	I <sup>2</sup> C Clock	T T



### Calibration

The calibration is performed by comparison with reference standard measuring equipment. Each sensor is calibrated/tested at three temperature set points: -10°C, 30°C and 70°C. Besides production data dedicated to each sensor, general data concerning production lot information, calibration data, etc. is stored in the PCBA IC for traceability. After calibration, accuracy can achieve  $\pm 0.1$ °C between -10°C ~70°C.

## PT SERIES resistance thermometers

Other customized sensors are also can be available to design to meet customer request.